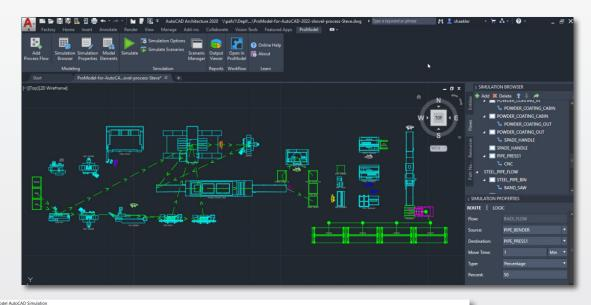
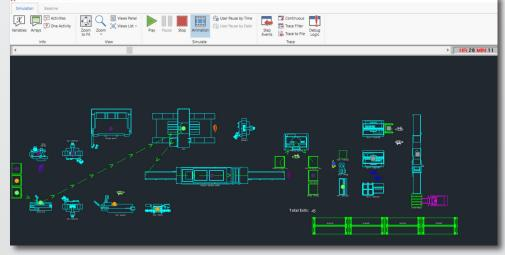


Design, Simulate, and Optimize Your Factory Layout Directly in AutoCAD®

Quickly build a spatially accurate layout and process simulation model simultaneously all within AutoCAD, using Factory Design Assets and the ProModel AutoCAD Add-in. Simulate the scaled model directly in AutoCAD with the click of a button. View results in the Output Viewer and easily make, test and validate layout and process changes in AutoCAD. Finalize the model, then view it in 3D with Inventor[®] and ProModel 3D Animator.

Create an AutoCAD layout using Factory Assets. Then build the process model using flows and other features from the ProModel Ribbon on the AutoCAD menu.







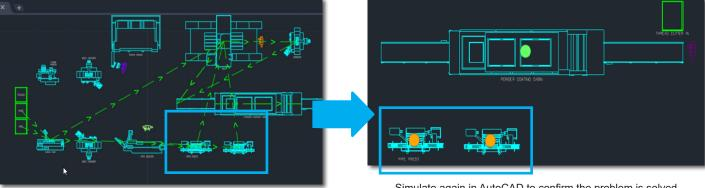
Press "Simulate" and watch your model run with animation in AutoCAD.



View dynamic model output metrics and run "What-If" scenarios. Compare and contrast your "What-If" scenarios in automatically generated reports that display the KPI's that define an optimized system.

Pallet (T Pallet (Blank Blank (T Blank ((One Operator Iree Operator Iwo Operator (One Operator Iwo Operator (One Operator (One Operator	< c) - ^	Move Logic		Scenario One Operator One Operator One Operator One Operator One Operator Three Operator Three Operato Three Operato Three Operato Three Operato	rs Blank rs Cog rs Reject	Total Exits 10.00 0.00 46.00 20.00 46.00 16.00 0.00 80.00 23.00 79.00	Average Time in System (Min) 109:76 0.000 50.19 48:52 28:55 68:45 0.000 39:59 36:62 37:92		CellOp (One Operator) CellOp (Three Operators) CellOp (Three Operators) CellOp.1 (Three Operators) CellOp.2 (Three Operators) CellOp.2 (Three Operators)	
			Percent		Inree Operato	rs bearing	79.00	37.92			Percent
Single Capacity Location State					25				Multi	ple Capacity Location	
NC Lathe 1	e 1 (One Ope (Three Open 1 (Two Open Baseline	ator) – itors) –	Two Operators	Three Operators				Receive (One Operat Receive (Three Operato Receive (Three Operato Degrease (One Operat Degrease (Three Operato Degrease (Two Operato	rs) - rs) - or) - rs) -		% Part Occupied 🛛 % Full
Simulate Scenario?		1	×	×.				Bearing Que (One Operat			
Last Simulation Run								Bearing Que (Three Operato	(3) - 2		
* Number_of_Operators	1	1	2	3		75 90 95	90 95 100		0	10 20 30 40	50 60 70 80 90 100
* Cost_per_CellOperator	20	20	20	20	00 /0	75 60 65	50 55 100		0	10 20 30 40	Percent
	20	20	20	20				11			
* Cost_per_Machine						_	_		_		


From the process optimization, make any required changes in AutoCAD, then simulate again to confirm the improved results.



Add a second pipe press in AutoCAD to remove the bottleneck

Simulate again in AutoCAD to confirm the problem is solved

Open the final model in Inventor and ProModel **3D** Animator to view the layout and model in 3D.



Autodesk Factory Design Utility is required for 3D representation of the layout

View the layout and model simulation in 3D

PM06/21

